# **Bentleys Wealth Defensive Portfolio Macquarie**

As of 31/07/2024



# Trailing Returns

|   | 1 Month | 3 Months | 6 Months | 1 Year | 3 Years | 5 Years | Since<br>Inception |
|---|---------|----------|----------|--------|---------|---------|--------------------|
| Bentleys Wealth Defensive Portfolio Macquarie | 0.74    | 1.96     | 2.78     | 5.92   | 3.49    |         | 2.94               |
| AusBond Bank Bill Index + 0.5%                | 0.42    | 1.23     | 2.44     | 4.89   | 3.08    | 2.20    | 2.26               |

# **Fund Objective**

To deliver an investment return of 0.5% p.a. above the Bloomberg Ausbond Bank Bill Index, after fees, over rolling 1 year periods.

#### **Fees**

Managed Accounts: 0.18%

ICR: 0.36% RG97 ICR: 0.37%

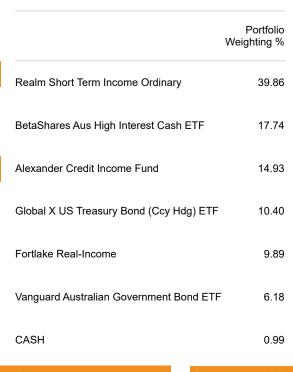
#### **Portfolio Statistics**

P/E Ratio 12 Mo Yield 5.37 Equity Style Box

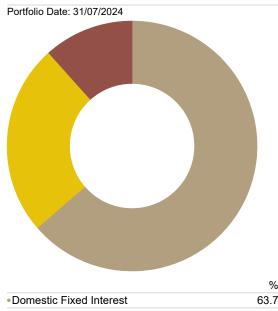
Standard Deviation (3 Yr) 1.07%

Sharpe Ratio (3 Yr) 1.04

# Top 10 Holdings

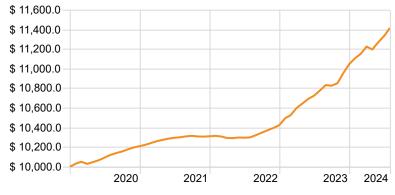


#### **Asset Allocation**



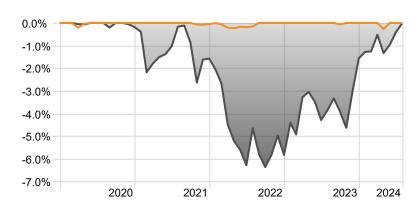
|                              | %     |
|------------------------------|-------|
| Domestic Fixed Interest      | 63.7  |
| •Cash                        | 24.7  |
| International Fixed Interest | 11.6  |
| Total                        | 100.0 |

# Growth of \$10,000 (since inception)



# -Bentleys Wealth Defensive Portfolio Macquarie

# **Drawdown (since inception)**



<sup>-</sup>Bentleys Wealth Defensive Portfolio Macquarie ■Defensive Composite Benchmark

# **Bentleys Wealth Disclaimer**

"Returns prior to Dec 2020 are backlested
Bentleys (QLD) Wealth & Financial Services Pty Ltd is a Corporate Authorised Representative (No. 1256068) of Bentleys (QLD) Advisory Pty Ltd ABN 19 057 135 636. Australian Financial Services Licence No. 274444. The information contained in this communication may be confidential. You should only read, disclose, re-transmit, copy, distribute, act in Lesings of the Third Contract of the Contract

Source: Morningstar Direct