Bentleys Wealth Growth Portfolio Macquarie

As of 31/07/2024



Trailing Returns

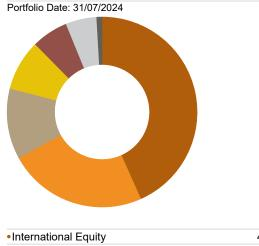
	1 Month	3 Months	6 Months	1 Year	3 Years	5 Years	Since Inception
Bentleys Wealth Growth Portfolio Macquarie	2.58	4.89	6.97	10.72	5.60	6.63	7.80
RBA Trimmed Mean Consumer Price + 4.5%	0.63	1.91	4.00	8.37	9.45	8.06	7.62

Fund Objective

To deliver an investment return of 4.5% p.a. above inflation, after fees, over rolling 7 year periods.

Top 10 Holdings

Asset Allocation



1003	

Managed Accounts: 0.21% ICR: 0.54% RG97 ICR: 1.01%

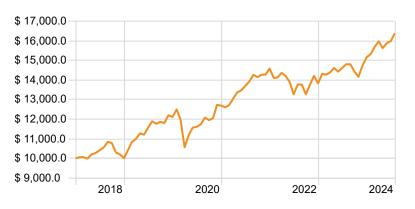
Portfolio Statistics

P/E Ratio	20.71	
12 Mo Yield	4.10	
Equity Style Box	Large Blend	
Standard Deviation (3 Yr)	7.95%	
Sharpe Ratio (3 Yr)	0.40	

	Weighting %
Macquarie Hedged Index Intl Eqs	13.04
Australian Eagle Trust	12.58
UBS CBRE Global Infrastructure Secs	10.41
Global X US Treasury Bond (Ccy Hdg) ETF	8.70
CC Sage Capital Absolute Return	6.26
Vanguard Australian Government Bond ETF	5.58
Fisher Invmt Australasia Glbl Eq Fcs Z	5.50
Franklin Global Growth M	5.50
Aoris International Fund B	5.26
iShares China Large-Cap ETF (AU)	4.94

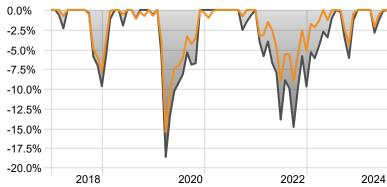
	%
 International Equity 	43.3
Domestic Equity	23.7
Domestic Fixed Interest	12.0
•Cash	8.6
 International Fixed Interest 	6.2
Unclassified	5.3
 Domestic Listed Property 	0.9
Total	100.0

Growth of \$10,000 (since inception)



Drawdown (since inception)

Portfolio



■Bentleys Wealth Growth Portfolio Macquarie ■Vanguard High Growth Index

Bentleys Wealth Disclaimer

"Returns prior to Dec 2020 are backtested
Bentleys (QLD) Wealth & Financial Services Ply Ltd is a Corporate Authorised Representative (No. 125608) of Bentleys (QLD) Advisory Ply Ltd ABN 19 057 135 636. Australian Financial Services Dev. 274444. The information contained in this communication may be confidential. You should only read, disclose, re-transmit, copy, distribute, act in reliance on or commencialise the information in you are authorised to do so. If you are not the intended recipient of this e-mail communication, please immediately notify us by e-mail of instancial periodes Ply Ltd. Any advice contained in this communication has been prepared without taking into account your objectives, financial structures on any advice in this communication. Bentleys (QLD) Wealth & Financial Services Ply Ltd or Bentleys (QLD) Advisory Ply Ltd. Any advice contained in this communication. Bentleys (QLD) Wealth & Financial Services Ply Ltd or Bentleys (QLD) Advisory Ply Ltd or Bentleys (QL

Source: Morningstar Direct

⁻Bentleys Wealth Growth Portfolio Macquarie