Bentleys Wealth Defensive Portfolio Macquarie

As of 30/09/2024



Trailing Returns

	1 Month	3 Months	6 Months	1 Year	3 Years	5 Years	Since Inception
Bentleys Wealth Defensive Portfolio Macquarie	0.44	1.85	2.81	6.60	3.81		3.07
AusBond Bank Bill Index + 0.5%	0.40	1.24	2.46	4.93	3.33	2.31	2.36

Fund Objective

To deliver an investment return of 0.5% p.a. above the Bloomberg Ausbond Bank Bill Index, after fees, over rolling 1 year periods.

Fees

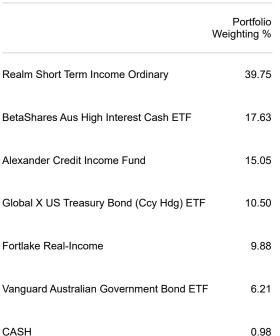
Managed Accounts: 0.18%

ICR: 0.37% RG97 ICR: 0.38%

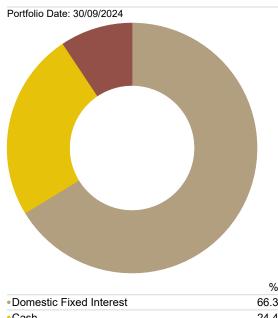
Portfolio Statistics

P/E Ratio 12 Mo Yield 5.04 Equity Style Box Standard Deviation (3 Yr) 1.08% Sharpe Ratio (3 Yr) 1.12

Top 10 Holdings

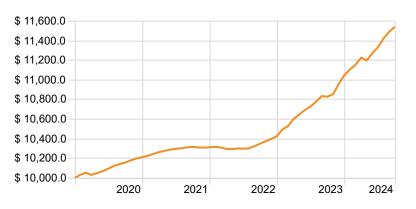


Asset Allocation



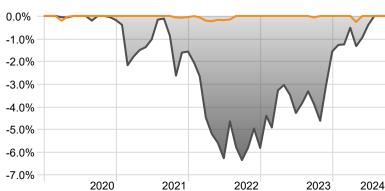
	%
Domestic Fixed Interest	66.3
•Cash	24.4
 International Fixed Interest 	9.3
Total	100.0

Growth of \$10,000 (since inception)



-Bentleys Wealth Defensive Portfolio Macquarie

Drawdown (since inception)



-Bentleys Wealth Defensive Portfolio Macquarie ■Defensive Composite Benchmark

Bentleys Wealth Disclaimer

"Returns prior to Dec 2020 are backlested
Bentleys (QLD) Wealth & Financial Services Pty Ltd is a Corporate Authorised Representative (No. 1256068) of Bentleys (QLD) Advisory Pty Ltd ABN 19 057 135 636. Australian Financial Services Licence No. 274444. The information contained in this communication may be confidential. You should only read, disclose, re-transmit, copy, distribute, act in Lesings of the Third Contract of the Contract

Source: Morningstar Direct